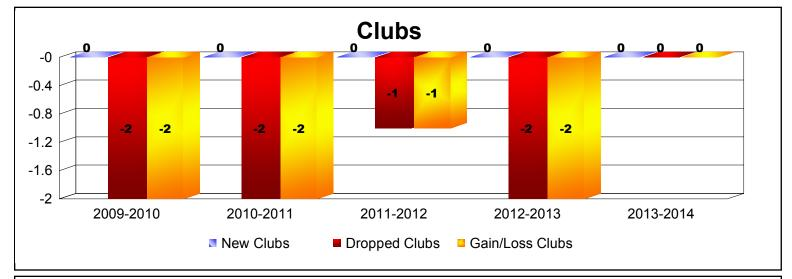
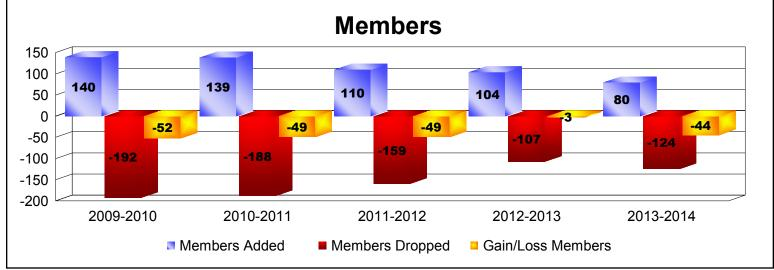
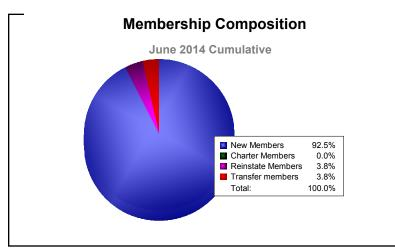
District 107 D

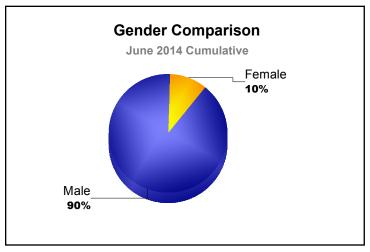
As of June 2014 Cumulative

Year	New Clubs	Dropped Clubs	Gain/ Loss Clubs	New Members	Charter Members	Reinstate Members	Transfer Members	Total Member Added	Total Members Dropped	Gain/ Loss Members
2009-2010	0	-2	-2	115	0	1	24	140	-192	-52
2010-2011	0	-2	-2	92	0	1	46	139	-188	-49
2011-2012	0	-1	-1	79	0	3	28	110	-159	-49
2012-2013	0	-2	-2	96	0	2	6	104	-107	-3
2013-2014	0	0	0	74	0	3	3	80	-124	-44
Average	0	-1	-1	91	0	2	21	115	-154	-39









MBR0065 Page 1 of 1 9/2/2014 12:29:34PM